roiect Name _			

te ______ Type _____

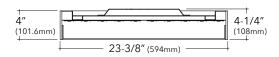






Lift LF22DI

2x2 Direct/Indirect Suspended Architectural Square with Acoustic Solutions



Key Features

- Formed and welded extruded aluminum housing for seamless finish with 1/4" trim
- Aluminum top cover conceals all electrical components
- Highly reflective die-formed white painted steel reflector
- Sound Absorption available in specific configurations
- Fabricated lens with 3 lens positions
- LiFT offered with a 5-year limited warranty. Covers LED, driver and fixture
- ETL Listed conforming to UL1598 in US and CSA 250 in Canada
- Maximum fixture weight is 25 lbs
- Room-side maintenance for LED system
- Buy American Act compliant
- Apparent Noise Reduction Coefficient (NRC) is up to 1.7













Example Part #: LF22DI-A-830HO-830-AC448JB-U-PL2-1-0-W

DIRECT SHIELDING ¹	INDIRECT SHIELDING ¹	DIRECT SOURCE ²	INDIRECT SOURCE ²
A - Flat Satine Lens AL - Drop Satine Lens AR - Regress Satine Lens ASF Acoustic Solution Flush (use A_ to specify color) ASR Acoustic Solution Regress (use A_ to specify color) Direct Shielding pg. 2	LO - Clear Lens Overlay AS Acoustic Solution (use to specify color) Indirect Shielding pg. 2	_27 2700K _30 3000K _35 3500K _40 4000K CL Custom Lumens CW Custom Watts NA - Not Applicable (for specifying SA fixtures) Direct Source pg. 3	_27 2700K _30 3000K _35 3500K _40 4000K CL Custom Lumens CW Custom Watts NA - Not Applicable (for specifying SA fixtures) Indirect Source pg. 4

MOUNTING ³	VOLTAGE	DRIVER	CIRCUITING
AS4 4 AC, Straight, JB or ST AC4 4 AC, Center Mount, JB or ST AH4 4 AC w/hub, to JB or ST PP Pendant Pipe to JB or ST PS Pendant Swivel to JB or ST Mounting pg. 4	U - Universal (120 thru 277V) 1 - 120V 2 - 277V 3 - 347V NA - Not Applicable (for specifying SA fixtures) Voltage pg. 5	OL4 - eldoLED Optotronic 347v (1%, 0-10v)	1 - Single Circuit 2 - Dual Circuit E - Emergency (entire fixture) N - Night Light (entire fixture) NA - Not Applicable (for specifying SA fixtures) Circuiting pg. 5

BATTERY & EMERGENCY	FINISH	FIXTURE OPTIONS	CONTROLS⁴
O - None FSG - Factory Select ALCR GI - lota ETS DR GB - Bodine GTD 1PB - Bodine 10W NA - Not Applicable (for specifying SA fixtures) Battery & Emergency pg. 5	W - White S - Metallic Silver BL - Textured Black BR - Bronze GR - Graphite CC - Custom Color Finish pg. 6	AM - Antimicrobial Paint GLR - Fast Blow Fusing GMF - Slow Blow Fusing DSP - Customer Supplied Battery/Driver/ Sensor Fixture Options pg. 6	DLMFC - Wattstopper DLM (wired) ENLI - Enlighted IOT (remote) ENLC - Enlighted Connected Lighting (remote) NA - Not Applicable (for specifying SA fixtures) Controls pg. 6

"When specifying Sound Absorption either direct or indirect use NA for the corrosponding SOURCE. If specifying an only Sound Absorption fixture you will need to specify NA in the following: DIRECT SOURCE, INDI-RECT SOURCE, VOLTAGE, DRIVER, CIRCUITING, BATTERY & EMERGENCY, or CONTROLS. "When specifying SOURCE the first_is for specifying either **8** - 80CRI, **9** - 90CRI. The ending __ are for specifying output, example **HO** - High Output. See output charts for more information. "Example: AC448JB. AC4 = 4 Aircraft Cables, 48 = 48" long cables, JB = connects to junction box. Standard AC cable lengths are 48";120", 240", or 350" field adjustable. Standard pendant lengths are 12", 18", or 24". "Controls can only be used with Single Circuit (1) or Emergency Circuit (E), cannot be used with any battery options. See Controls chart on page 6 for driver options and more information.

Specifications and dimensions subject to change without notice. Specification sheets that appear on pinnacle-ltg.com are the most recent version and supersede all other previously printed or electronic versions



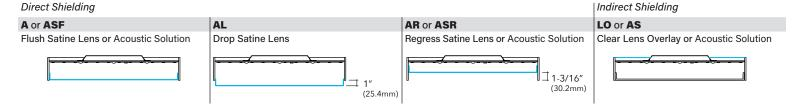


\dagger

Shielding

• Fabricated, captive lens with 3 lens positions

· Highly reflective white reflectors maintain uniform lens brightness



Acoustic Solutions

- 12mm PET Polyester Fiber acoustic panel
- Recyclable and contains up-to 90% post-consumer content
- Colors below are for representation purposes, color may vary from photograph, contact factory for sample
- Specify the color of the Acoustic panel with the numeric code below in the Acoustic Finish portion of the part number. For example, specify A08 for Nickel



Specifications and dimensions subject to change without notice. Specification sheets that appear on pinnacle-ltg.com are the most recent version and supersede all other previously printed or electronic versions.

Designed in Denver, CO • USA | pinnacle-ltg.com | O: 303-322-5570 F: 303-322-5568

LF22DI_SUSPENDED_SPEC_NOV2023





Direct Source

- Specify either 80 or 90 CRI
 Longer lead-time may apply for 90 CRI. Consult factory

90 CRI = R9≥50

Sound Absorption

Not applicable (for Sound Absorption fixtures)

Custom Output- Lumens OR Wattage

CL	Specify CRI, CCT and desired lumens (i.e. CL8352000)	Specify lumens between standard offering listed below. Lumens are specified per color temp
CW	Specify CBL CCT and desired wattage (i.e. CW94020)	Specify watts between standard offering listed below

80 CRI

	Color	Lumens	Shielding A, AL, AR Satine Lens	i LPW
830LO	3000K	2414	20.0	121
830MO	3000K	3886	31.9	122
830HO	3000K	5317	45.3	117
835LO	3500K	2500	20.0	125
835MO	3500K	4074	31.9	128
835HO	3500K	5648	45.3	125
840LO	4000K	2619	20.1	130
840MO	4000K	4224	32.1	132
840HO	4000K	5816	45.7	127

90 CRI

90 Chi				
927LO	2700K	1960	20.1	98
927MO	2700K	3160	32.0	99
927HO	2700K	4338	45.5	95
930LO	3000K	2090	20.1	104
930MO	3000K	3374	32.0	105
930HO	3000K	4640	45.5	102
935LO	3500K	2090	20.1	104
935MO	3500K	3374	32.0	105
935HO	3500K	4640	45.5	102
940LO	4000K	2201	20.0	110
940MO	4000K	3544	32.0	111
940HO	4000K	4860	45.6	107

Specifications and dimensions subject to change without notice. Specification sheets that appear on pinnacle-ltg.com are the most recent version and supersede all other previously printed or electronic versions. Designed in Denver, CO • USA | pinnacle-ltg.com | O: 303-322-5570 F: 303-322-5568

LF22DI_SUSPENDED_SPEC_NOV2023 pg. 3



Indirect Source

- Specify either 80 or 90 CRI
- Longer lead-time may apply for 90 CRI. Consult factory

90 CRI = R9≥50

Sound Absorption

NA Not applicable (for Sound Absorption fixtures)

Custom Output- Lumens OR Wattage

CL	Specify CRI, CCT and desired lumens (i.e. CL8352000)
CW	Specify CRI, CCT and desired wattage (i.e. CW94020)

Specify lumens between standard offering listed below. Lumens are specified per color temp

Specify watts between standard offering listed below

80 CRI

	Color	Lumens		
			LO	
			Clear Lens	Overlay
			Watts	LPW
830LO	3000K	2101	15.2	138
830MO	3000K	3089	22.1	140
830HO	3000K	4037	29.4	137
835LO	3500K	2188	15.2	144
835MO	3500K	3223	22.1	146
835HO	3500K	4219	29.4	144
840LO	4000K	2248	15.2	148
840MO	4000K	3305	22.1	150
840HO	4000K	4292	29.4	146

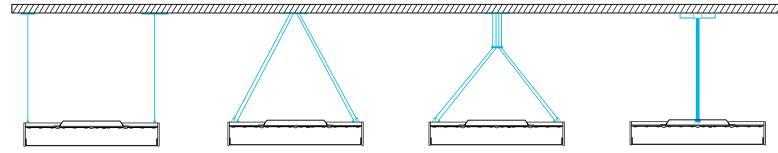
90 CRI

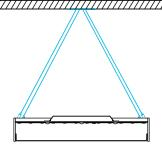
		1	l	1
927LO	2700K	1740	15.2	114
927MO	2700K	2559	22.1	116
927HO	2700K	3323	29.4	113
930LO	3000K	1832	15.2	120
930MO	3000K	2694	22.1	122
930HO	3000K	3498	29.4	119
935LO	3500K	1832	15.2	120
935MO	3500K	2694	22.1	122
935HO	3500K	3498	29.4	119
940LO	4000K	1949	15.2	128
940MO	4000K	2866	22.1	130
940HO	4000K	3721	29.4	127

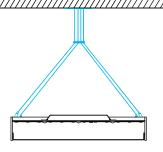
Mounting

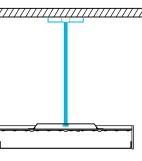
- Aircraft cables and pendants mount directly to a standard junction box or structure
- Canopies and pendants match fixture finish, power cords are white, grey, or black depending on fixture finish. See Finish section for additional details.
- Must specify overall pendant length of 12", 18" or 24"
- Must specify cable length, either 48" or 120" standard, field adjustable
- Tie off fixture to structure with retention wires
- Maximum fixture weight is 25 lbs

AS4JB	AC4JB	AH4JB	PPJB
4 AC cables straight, fixture to J-Box	4 AC cables, center mount, fixture to J-Box	· ·	Pendant Pipe to J-Box
			PSJB
			Pendant Swivel to J-Box
AS4ST	AC4ST	AH4ST	PP_ST
4 AC cables straight, fixture to Struc-	4 AC cables, center mount, fixture to Structure	ture	Pendant Pipe to Structure
ture			PS_ST
			Pendant Swivel to Structure









Specifications and dimensions subject to change without notice. Specification sheets that appear on pinnacle-ltg.com are the most recent version and supersede all other previously printed or electronic versions. Designed in Denver, CO • USA | pinnacle-ltg.com | O: 303-322-5570 F: 303-322-5568

LF22DI_SUSPENDED_SPEC_NOV2023 pg. 4



Voltage

Some LIFT configurations will not accommodate all voltage options; consult with factory

U	Universal
1	120 volt
2	277 volt
3	347 volt
NA	Not Applicable (for Sound Absorption)

Driver

- Standard Driver Option = FSD
- Driver Lifetime: 50,000 hours at 25°C ambient operating conditions
- For more Driver options, see Pinnacle Resource Guide on download pages at pinnacle-ltg.com

 Some LIFT configurations will not accommodate all driver options; consult with factory

0-10V Drivers						
FSD	Factory Select Driver 1%, 0-10v					
PL2	Advance Xitanium 1%, 0-10v					
PL4	Advance Xitanium 347v 1%, 0-10v, requires 347v					
OL2	eldoLED Optotronic, 1%, 0-10v					
OL4	eldoLED Optotronic 347v, 1% 0-10v, requires 347v option					
EE1	eldoLED ECOdrive 1%, 0-10v Logarithmic					
EE2	eldoLED ECOdrive 1%, 0-10v Linear					
ES1	eldoLED SOLOdrive 0-10v, 0.1% Logarithmic					
ES2	eldoLED SOLOdrive 0-10v, 0% Linear					
DALI Drivers						
EE3	eldoLED ECOdrive .1%, DALI (logarithmic)					
ES3	eldoLED SOLOdrive .1%, DALI (logarithmic)					
OD1	eldoLED Optotronic 1%, DEXAL					
OD2	eldoLED Optotronic 1%, DALI 2 Channel					
Lutron Drivers						
LH1	Lutron Hi-lume Soft-on, Fade-to-black 1%, EcoSystem, LDE1					
LH4	Lutron Hi-Lume 1%, 2-wire, Lutron-LTEA2W, 120v only					
Alternate Drivers						
OD1	eldoLED Optotronic 1%, DEXAL					

Circuiting

- Select fixture circuiting from options below
- Some LIFT configurations will not accommodate all circuiting options; consult with factory

1	Single Circuit
2	Dual Circuit
E	Emergency Circuit only (uses nIO EZ PH ER with NLIGHT)
N	Night Light Circuit only
NA	Not Applicable (for Sound Absorption)

Battery & Emergency

- Select battery or emergency options if required Battery duration is 90 minutes
- Test button is integral to fixture

0	No Battery					
FSG	Factory Select Automatic Load Control Relay (ALCR), UNV					
GI	Emergency Transfer Switch (ETS) DR Emergency Control Device, UNV					
GB	Bodine GTD, Generator Transfer Device, 120v or 277v					
1IRC	lota 10w Remote					
1PRS	Bodine 7w Remote, Self Testing					
1PB	Bodine 10w Integral					
1PRD	Bodine 10w Remote, Dual Flex					

 For more Battery options, see Pinnacle Resource Guide on download pages at pinnacle-ltg.com

For Approximate Battery Lumen Output

- Multiply battery wattage X fixture LPW shown on Lumen Table
- 10 (watts) x 92.3 (LPW) = 923 battery lumen output

Battery & Emergency Ordering Examples

- Single circuit, 10w integral battery
- Emergency circuit only, 10w integral battery

Ordering Code: 1-1P

Ordering Code: E-1P

Specifications and dimensions subject to change without notice. Specification sheets that appear on pinnacle-ltg.com are the most recent version and supersede all other previously printed or electronic versions. Designed in Denver, CO • USA | pinnacle-ltg.com | O: 303-322-5570 F: 303-322-5568





$\frac{1}{1}$

Finish

- Standard powder-coat textured white, metallic silver, textured black, graphite or bronze painted finish; consult factory for chip of standard paint finishes
- · Selecting a fixture finish other than white may impact lumen output; consult factory for more information

W	White (white cord/white canopy)			
S	Metallic Silver (grey cord/silver canopy)			
BL	Textured Black (black cord/black canopy)			
BR	Bronze (white cord/bronze canopy)			
GR	Graphite (white cord/graphite canopy)			
CC	Custom Color (white cord/color match canopy)			

Fixture Options

· Additional options to enhance the fixture and finish of the product

AM	Antimicrobial Paint			
GMF	Internal Slow Blow Fuse			
DSP	Customer Supplied Battery/Driver/Sensor			
NA	Not Applicable (for Sound Absorption)			

Controls

- Pinnacle Lighting offers easy to specify network control solutions that connect to an intelligent centralized system to maximize lighting energy efficiencies or integral sensors for individual fixture control
- Pinnacle Lighting fixtures ship technology ready; comissioning by others
- Controls can only be used with Single Circuit (1) or Emergency Circuit (E)
- Contact factory for any non-standard configurations for layout, placement, or EM options
- One sensor per housing typical, contact factory for more information

	Solution	Components	Network/Sensor	Connection	RQD Drivers	Limitation	
DLMFC	Legrand Wattstopper DLM	LMFC-011	Digital Lighting Management (DLM)	Wired, two RJ45 ports	OL2, OL4	None	
ENLI	Enlighted IOT	CU-4E	Enlighted, Remote	Enlighted Cable	Any 0-10v	Not available with 347 volt	
ENLC	Enlighted Connected Lighting	CU-4E	Enlighted, Remote	Enlighted Cable	Any 0-10v	Not available with 347 volt	
NA	Not Applicable (for Sound Absorption)						

Approvals & Certifications

Construction: Formed 20 gauge cold rolled steel housing. Highly reflective die-formed white painted reflector. Wiring access available on top of housing. Lens is removable for room-side maintenance of lens, driver and LED boards.

Shielding: Single piece fabricated diffuse acrylic lens creating a fully luminous fixture.

Acoustic Solutions: Acoustic Solutions panels may be specified in place of lit fixture components to aid in Acoustic Control within a space. Acoustic Solutions material is a 9mm PET Polyester Fiber acoustic panel, containing up to 90% post-consumer content, made by others. Acoustic testing was completed by Riverbank Acoustic. For specific reports, contact Pinnacle directly.

Mounting: Aircraft cable and Pendant mount available. Aircraft Cable and pendant supplied with 5" (127mm) canopies. Refer to installation instructions for appropriate ceiling detail. Maximum fixture weight is 25 lbs.

LED: 25°C test environment. Lumen output/wattage has a margin of +/- 5%. Luminaire configurations tested in accordance with IES LM-79. Diodes tested in accordance with IES LM-80. Lifetime calculated using IES TM-21. Minimum lifetime greater than 60,000 hours. L70 = 146,500 hours and L90 = 45,000 hours. MacAdam 3-Step Ellipses. Not all products are Lighting Facts listed. For all available IES files, please visit our website at pinnacle-ltg. com.

Color & Lumen Output: Three lumen packages available. Low (LO), Middle (MO) and High (HO). Custom outputs are available. Specify custom lumens or watts between standard offering listed on CRI, CCT & Output page. 80 CRI is available for 3000K, 3500K, and 4000K. 90 CRI is available for 2700K, 3000K, 3500K, and 4000K. 90 CRI = R9≥50.

Voltage: Universal (U), 120 volt (1), 277 volt (2) and 347 volt (3) options available. Must specify OL4 in Driver section when 347 volt (3) is selected. Some LiFT configurations will not accommodate all voltage options; consult with factory.

Driver: Standard Driver Option is Advance 0-10V, 1% = PL2. Electronic driver, Power

factor is >0.9 with a THD <20%. Driver Lifetime: 50,000 hours at 25°C ambient operating conditions. For more driver options, see Pinnacle Resource Guide on download pages at pinnacle-ltg.com. Some LiFT configurations will not accommodate all driver options.

Circuiting: Select from single circuit (1), dual circuit (2), Emergency circuit (E) or Night Light circuit (N). Some LiFT configurations will not accommodate all circuiting options; consult with factory.

Battery & Emergency: Select battery or emergency options if required. If battery or emergency option is not required, enter 0. Battery duration is 90 minutes as standard. Test button is integral to fixture. For more Battery options, see Pinnacle Resource Guide on download pages at pinnacle-Itg.com.

Finish: Standard powder-coat textured white, metallic silver, textured black, graphite, or bronze painted finish, consult factory for chip of standard paint finishes. Contact factory for additional custom color and finish options.

Controls: DLM utlizes wired network connections for digital control through switching and dimming with 0-10v LED drivers. Enlighted Smart Sensor provides multi-functionality including daylight harvesting and PIR occupancy; for IOT platform using 0-10v LED drivers. Enlighted Smart Sensor provides multi-functionality including daylight harvesting and PIR occupancy; for Connected platform using 0-10v LED drivers.

Labels: UL and cUL 1598 listed. Approved for dry/damp location unless otherwise noted.

Fixture Weight: 25 lbs maximum. Buy American Act Compliant

Warranty: LiFT LED offered with a 5-year limited warranty. Covers LED, driver and fixture.

Specifications and dimensions subject to change without notice. Specification sheets that appear on pinnacle-ltg.com are the most recent version and supersede all other previously printed or electronic versions.

Designed in Denver, CO • USA | pinnacle-ltg.com | O: 303-322-5570 F: 303-322-5568

LF22DI_SUSPENDED_SPEC_NOV2023