
PINNAL LIGHTING®

Project Name

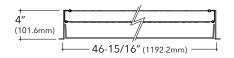
_____ Туре __



FINA F48D

Date _

48" Direct Recessed Architectural Round with Sound Absorption



Key Features

- Extruded aluminum housing is rolled and welded for seamless finish with 3/4" trim
- Aluminum top cover conceals all electrical components. Highly reflective die-formed white painted steel reflector
- FINA offered with a 5-year limited warranty. Covers LED, driver and fixture
- ETL Listed conforming to UL1598 in US and CSA 250 in Canada
- Maximum fixture weight is 70 lbs
- Room-side maintenance for LED system
- Buy American Act compliant
- Apparent Noise Reduction Coefficient (NRC) is up to 1.8





Example Part #: F48D-A-830HO-G-U-PL2-1-0-W

A brand of 🖾 legrand

-48D - SHIELDING SOURCE MOUNTING VOLTAGE DRIVER CIRCUITING BATTERY & FINISH FIXTURE CONTROLS							
			-				
SHIELDING ¹	SOURCE ²	MOUNTING	VOLTAGE				
A - Flush Satine Lens AL - Drop Satine Lens AR - Regress Satine Lens ASF Acoustic Solution Flush (use A to specify color) ASR Acoustic Solution Regress (use A to specify color) Shielding pg. 2	27 2700K 30 3000K 35 3500K 40 4000K CL Custom Lumens CW Custom Watts NA - Not Applicable (<i>for specifying SA fixtures</i>) <i>Source pg. 2</i>	G - Grid Ceiling FL - Flanged NF - Non-Flanged SF - Spackle Flange <i>Mounting pg.</i> 3	U - Universal (120 thru 277V) 1 - 120V 2 - 277V 3 - 347V NA - Not Applicable (for specifying SA fixtures) Voltage pg. 4				
	-						
DRIVER	CIRCUITING	BATTERY & EMERGENCY	FINISH				
FSD - Factory Select Driver (1%, 0-10v) PL2 - Advance Xitanium (1%, 0-10v) PS1 - Advance Xitanium (50%/100%) EE1 - eldoLED ECOdrive (1%, 0-10v) ES1 - eldoLED SOLOdrive (0.1%, 0-10v) LH1 - Lutron Hi-lume (1%, <i>EcoSystem</i>) OL2 - eldoLED Optotronic (1%, 0-10v) OL4 - eldoLED Optotronic 347v (1%, 0-10v) NA - Not Applicable (for specifying SA fixtures) Driver pg. 4	 1 - Single Circuit E - Emergency (entire fixture) N - Night Light (entire fixture) NA - Not Applicable (for specifying SA fixtures) Circuiting pg. 4 	 0 - None 1P - Bodine 10W 11 - Iota 10W 1IC - Iota 10W, CEC Listed 1G - Bodine GTD FSG - Factory Select ALCR GI - Iota ETS DR GB - Bodine GTD NA - Not Applicable (for specifying SA fixtures) Battery and Emergency pg. 4 	W - White Finish pg. 5				
FIXTURE OPTIONS	CONTROLS ³						
CP - Chicago Plenum AM - Antimicrobial Paint FW6 - 6' Flex Whip GMF - Slow Blow Fusing DSP - Customer Supplied Battery/Driver/ Sensor NA - Not Applicable (for specifying SA fixtures)	DLMFC - Wattstopper DLM (wired) ENLI - Enlighted IOT (remote) ENLC - Enlighted Connected Lighting (remote) NA - Not Applicable (for specifying SA fixtures) Controls pg. 5						

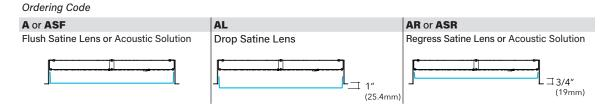
'SOURCE. When specifying a fixture with only Sound Absorption (no lit components), use NA for the following sections of the part number: SOURCE, VOLTAGE, DRIVER, CIRCUITING, BATTERY & EMERGENCY, or CONTROLS. ²When specifying SOURCE the first _ is for specifying either **8** - 80CRI, **9** - 90CRI. The ending _ are for specifying output, example **HO** - High Output. See output charts for more information. ³Controls can only be used with Single Circuit (1) or Emergency Circuit (E), cannot be used with any battery options. See Controls chart on page 5 for driver options and more information.

Specifications and dimensions subject to change without notice. Specification sheets that appear on pinnacle-ltg.com are the most recent version and supersede all other previously printed or electronic versions.

Fixture Options pg. 5

Shielding

- White virgin acrylic lens with matte finish, removable for LED access
- Lens available in 3 positions



Acoustic Solutions

12mm PET Polyester Fiber acoustic panel

- Specify the color of the Acoustic panel with the numeric code below in the Acoustic Finish portion of the part number. For example, specify **A08** for Nickel
- Recyclable and contains up-to 90% post-consumer content
 Colors below are for representation purposes, color may vary from photograph, contact factory for sample

A01 - Charcoal	A02 - Black	A03 - Azure	A04 - F	Ruby	A05 - Commander	A06 - Coffee Bean
			ANT IN			
A07 - Almond	A08 - Nickel	A09 - Stone	A10 - S	late	A11 - Pear	A12 - Teal
server and			the second			
A13 - Warm White	A14 - Nighttime Bl	ue A15 - Tiger	A16 - C		A17 - Grey Granite	A18 - Dune
610 Dec.	A20 - Bumblebee	act Oissesthered	800 Daven	800 Ore read	A24 - Mushroom	PCC - Custom Color
A19 - Bone	A20 - Bumblebee	A21 - Gingerbread	A22 - Raven	A23 - Oregano	A24 - Mushroom	Please note there is a
					A Contraction	minimum order quantity
				100 10 10 10 10 10 10 10 10 10 10 10 10	and the state of the	for custom matching. Consult factory for orde
				and the second se	a second and a second and a second a s	quantity, price and lead

Source: White LED

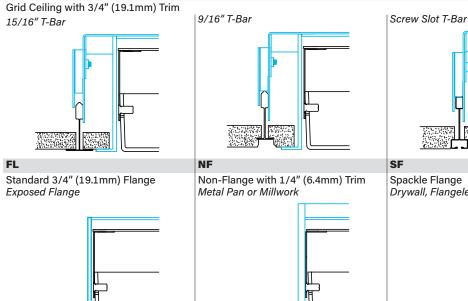
Specify either 80 or 90 CRI Longer lead-time may apply for 90 CRI. Consult factory

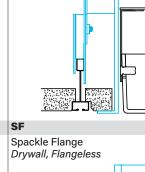
• 90 CRI = R9≥50

	Not applic	able (for Soun	d Absorption fix	tures)	
ustom	Output-	Lumens	OR Watt	age	
L	_ Specify C	RI, CCT and	l desired lun	nens (i.e. CL8352000)	Specify lumens between standard offering listed below. Lumens are specified per color temp
W	_ Specify C	RI, CCT and	desired wa	ttage (i.e. CW94020)	Specify watts between standard offering listed below
BO CRI					
	Color	Shieldin	q		
		A, AL, A	R		
		Satine Le			
		Lumens	Watts	LPW	
B30LO	3000K	9082	81.5	111	
B30MO	3000K	15653	142.6	110	
330HO	3000K	21947	207.4	106	
335LO	3500K	9638	82.3	117	
335MO	3500K	16740	143.8	116	
835HO	3500K	23315	208.7	112	
340LO	4000K	9681	82.1	118	
840MO 840HO	4000K	16723 23476	143.4 208.4	<u>117</u> 113	
	4000K	23470	206.4	113	
90 CRI					
27LO	2700K	7681	84.8	91	
927MO	2700K	12982	150.4	86	
927HO	2700K	17883	221.4	81	
030LO	3000K	7917	84.3	94	
930MO	3000K	13367	149.2	90	
930HO	3000K	18451	219.3	84	
935LO	3500K	7917	84.3	94	
935MO	3500K	13367	149.2	90	
935HO	3500K	18451	219.3	84	
940LO	4000K	8310	84.3	99	
940MO	4000K	14051	149.5	94	
940HO	4000K	19409	220.1	88	

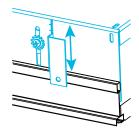
Tie off fixture to structure with retention wires

G





Recessed box allows for 1/2" of adjustability to accommodate a variety of grid ceilings



Specifications and dimensions subject to change without notice. Specification sheets that appear on pinnacle-ltg.com are the most recent version and supersede all other previously printed or electronic versions. Designed in Denver, CO • USA | pinnacle-ltg.com | O: 303-322-5570 F: 303-322-5568



Voltage

Some FINA configurations will not accommodate all voltage options; consult with factory

U	Universal
1	120 volt
2	277 volt
3	347 volt
NA	Not Applicable (for Sound Absorption)

Driver

- Standard Driver Option = FSD
- Driver Lifetime: 50,000 hours at 25°C ambient operating conditions For more Driver options, see Pinnacle Resource Guide on download pages
- at pinnacle-ltg.com

0-10V Drivers	
FSD	Factory Select Driver 1%, 0-10v
PL2	Advance Xitanium 1%, 0-10v
PL4	Advance Xitanium 347v 1%, 0-10v, requires 347v
OL2	eldoLED Optotronic, 1%, 0-10v
OL4	eldoLED Optotronic 347v, 1% 0-10v, requires 347v option
EE1	eldoLED ECOdrive 1%, 0-10v Logarithmic
EE2	eldoLED ECOdrive 1%, 0-10v Linear
ES1	eldoLED SOLOdrive 0-10v, 0.1% Logarithmic
ES2	eldoLED SOLOdrive 0-10v, 0% Linear
DALI Drivers	
EE3	eldoLED ECOdrive .1%, DALI (logarithmic)
ES3	eldoLED SOLOdrive .1%, DALI (logarithmic)
OD1	eldoLED Optotronic 1%, DEXAL
OD2	eldoLED Optotronic 1%, DALI 2 Channel
Lutron Driver	S
LH1	Lutron Hi-lume Soft-on, Fade-to-black 1%, EcoSystem, LDE1
LH4	Lutron Hi-Lume 1%, 2-wire, Lutron-LTEA2W, 120v only
Alternate Driv	vers
PS1	Signify Advance Xitanium Step Dimming 50%/100%

Circuiting

- Select fixture circuiting from options below
- Some FINA configurations will not accommodate all circuiting options; consult with factory

1	Single Circuit
E	Emergency Circuit only
Ν	Night Light Circuit only
NA	Not Applicable (for Sound Absorption)

Battery & Emergency

- Select battery or emergency options if required
- Battery duration is 90 minutes Test button is integral to fixture

loot sutton to intog	
0	No Battery
1IC	lota 10w Integral
1ILL	lota 10w Integral Lithium, Self Testing
1IRH	lota 20w Remote
1P	Bodine 10w Integral
1PLL	Bodine 10w Integral Lithium, Self Testing
1PRH	Bodine 20w Remote
FSG	Factory Select Automatic Load Control Relay (ALCR), UNV
	Emergency Transfer Switch (ETS) DR Emergency Control Device UNV
GB	Bodine GTD, Generator Transfer Device, 120v or 277v

 For more Battery options, see Pinnacle Resource Guide on download pages at pinnacle-ltg.com

For Approximate Battery Lumen Output Multiply battery wattage X fixture LPW shown on Lumen Table 10 (watts) x 92.3 (LPW) = 923 battery lumen output 					
IV	Battery & Emergency Ordering Examples				
l Device,	 Single circuit, 10w integral battery 	Ordering Code: 1-1P			
	 Emergency circuit only, 10w integral battery 	Ordering Code: E-1P			

Specifications and dimensions subject to change without notice. Specification sheets that appear on pinnacle-ltg.com are the most recent version and supersede all other previously printed or electronic versions. Designed in Denver, CO • USA | pinnacle-ltg.com | O: 303-322-5570 F: 303-322-5568

F48D_RECESS_SPEC_NOV2023

Some FINA configurations will not accommodate all driver options; . consult with factory

Finish

Powder-coat white painted finish on exposed trim

W White

Fixture Options

Additional options to enhance the fixture and finish of the product

СР	Chicago Plenum
АМ	Antimicrobial Paint
FW6	Flex Whip 6'
GMF	Internal Slow Blow Fuse
DSP	Customer Supplied Battery/Driver/Sensor
NA	Not Applicable (for Sound Absorption)

Controls

- Pinnacle Lighting offers easy to specify network control solutions that connect to an intelligent centralized system to maximize lighting energy efficiencies or integral sensors for individual fixture control
- Pinnacle Lighting fixtures ship technology ready; comissioning by others
- Controls can only be used with Single Circuit (1) or Emergency Circuit (E)
- · Contact factory for any non-standard configurations for layout, placement, or
 - EM options One sensor per housing typical, contact factory for more information

	Solution	Components	Network/Sensor	Connection	RQD Drivers	Limitation
DLMFC	Legrand Wattstopper DLM	LMFC-011	Digital Lighting Management (DLM)	Wired, two RJ45 ports	OL2, OL4	None
ENLI	Enlighted IOT	CU-4E	Enlighted, Remote	Enlighted Cable	Any 0-10v	Not available with 347 volt
ENLC	Enlighted Connected Lighting	CU-4E	Enlighted, Remote	Enlighted Cable	Any 0-10v	Not available with 347 volt
NA	Not Applicable (for Sound Absorption)					

Approvals & Certifications

Construction: Extruded aluminum housing is rolled and welded for seamless finish with minimal trim detail. Aluminum top cover conceals all electrical components. Highly reflective die-formed white painted steel reflector. Wiring access on both sides and top of housing.

Shielding: Single piece diffuse lens creating a fully luminous housing. Available with standard satine lens.

Acoustic Solutions: Acoustic Solutions panels may be specified in place of lit fixture components to aid in Acoustic Control within a space. Acoustic Solutions material is a 9mm PET Polyester Fiber acoustic panel, containing up to 90% post-consumer content, made by others. Acoustic testing was completed by Riverbank Acoustic. For specific reports, contact Pinnacle directly.

Mounting: Designed to install into acoustical grid and inaccessible ceilings. Recessed, aircraft cable, pendant and surface mount available. For recessed, specify G for acoustical grid ceiling. Specify FL, NF, or SF for inaccessible ceilings. Tie off fixture to structure with retention wires. Maximum fixture weight is 70 lbs.

LED: 25°C test environment. Lumen output/wattage has a margin of +/- 5%. Luminaire configurations tested in accordance with IES LM-79. Diodes tested in accordance with IES LM-80. Lifetime calculated using IES TM-21. Minimum lifetime greater than 60,000 hours. L70 = 146,500 hours and L90 = 45,000 hours MacAdam 3-Step Ellipses. Not all products are Lighting Facts listed. For all available IES files, please visit our website at pinnacle-ltg. com.

CRI, CCT & Output: Three lumen packages available. Low (LO), Mid (MO) and High (HO). Custom outputs are available. Specify custom lumens or watts between standard offering listed on CRI, CCT & Output page. 80 CRI is available for 3000K, 3500K, and 4000K. 90 CRI is available for 2700K, 3000K, 3500K, and 4000K. 90 CRI = $R9 \ge 50$.

Voltage: Universal (U), 120 volt (1), 277 volt (2), 347 volt (3) options available. Some FINA configurations will not accommodate all voltage options; consult with factory.

Driver: Standard Driver Option is Advance 0-10V, 1% = PL2. Electronic driver, Power factor is >0.9 with a THD <20%. Driver Lifetime: 50,000 hours at 25°C ambient operating conditions. For more driver options, see Pinnacle Resource Guide on download pages at pinnacle-ltg.com. Some FINA configurations will not accommodate all driver options.

Circuiting: Select from Single circuit (1), Emergency circuit (E) or Night Light circuit (N). Some FINA configurations will not accommodate all circuiting options, consult with factory.

Battery & Emergency: Select battery or emergency options if required. If battery or emergency option is not required, enter 0. Battery duration is 90 minutes as standard. Test button is integral to fixture. For more Battery options, see Pinnacle Resource Guide on download pages at pinnacle-ltg.com.

Finish: Standard powder-coat textured white consult factory for chip of standard paint finishes. Contact factory for additional custom color and finish options.

Controls: DLM utlizes wired network connections for digital control through switching and dimming with 0-10v LED drivers. Enlighted Smart Sensor provides multi-functionality including daylight harvesting and PIR occupancy; for IOT platform using 0-10v LED drivers. Enlighted Smart Sensor provides multi-functionality including daylight harvesting and PIR occupancy; for Connected platform using 0-10v LED drivers.

Labels: ETL Listed conforming to UL1598 in US and CSA 250 in Canada. Standard and High output lumen packages are IC Rated for recessed fixtures and are approved for dry/ damp location unless otherwise noted.

Fixture Weight: 70 lbs maximum

Buy American Act compliant

Warranty: FINA LED offered with a 5-year limited warranty. Covers LED, driver and fixture.